



InSight L100

Higher productivity
Better understanding
Faster decisions
Superior product quality



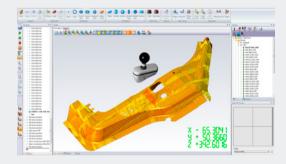




8 REASONS TO CHOOSE NIKON NON-CONTACT METRO









BETTER INSIGHTS IN DEVIATIONS

- Colorful part-to-CAD surface / profile / feature reports provide in a visual way detailed information on product conformity
- Leads to faster decision-making and corrective actions
- Results in fewer and shorter design iterations and faster time-to-market
- Shortens production downtime through faster troubleshooting

FACILITATE COMMUNICATION

- A picture is worth a thousand numbers
- Easy-to-interpret graphical reports
- Exchange unambiguous results with internal or external colleagues or suppliers

INCREASE INSPECTION PRODUCTIVITY


- Laser scanners collect more information in less time
- Faster feature measurement due to fewer CMM movements
- Easy off-line CAD-based programming saves on preparation and modification of measurement programs

ENHANCE THE CAPABILITY OF YOUR CURRENT CMM

- Upgrade to a versatile multi-sensor CMM offering both non-contact and touch probe inspection
- Retrofit existing CMMs controller hardware and software

Retrofit kits are available for most leading CMM controller brands


LOGY








- Measure delicate surfaces that cannot be touched
- No deformation of soft materials like foams, rubber, membranes, etc.
- Scan any material No special treatment required for dark or shiny parts





- Overcomes errors inherent to tactile probing
 - No errors due to probe tip compensation
 - Uses large numbers of measuring points to extract features or reference planes compared to just a few points in case of tactile probing
- · Measures complex surfaces with fine detail

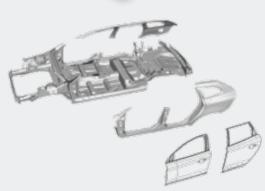


REDO ANY ANALYSIS AT ANY TIME

- Perform additional analyses on existing measuring data even when the physical part isn't available anymore
- Easily compare samples from different measuring sessions
- Re-use existing data to accelerate development of new models
- Reverse-engineer older or modified parts to obtain actual CAD models




- Less physical prototype iterations by virtual assembly of individually measured parts
- Laser scanning avoids the need for expensive checking fixtures
- Reduce (online) programming and maximize measuring time



INSIGHT L100 LASER SCANNER

ULTRAFAST DATA COLLECTION

The InSight L100 is ideal to inspect larger components where productivity is key but without having to compromise on accuracy. The 100 mm wide Field-of-View combined with the increased measurement speed results in measurement productivity that wasn't achievable with CMM scanning before.



ACCURATE FEATURE MEASUREMENT

The InSight L100 is perfectly suited for combined surface and feature measurements. Thanks to the low measurement noise and high point resolution, feature measurement accuracy approaches the accuracy of a touch probe.



CAPTURE THE FINEST DETAILS

The InSight L100 is equipped with a high quality glass Nikon lens optimized for laser scanning. Combined with the high definition camera this results in a point resolution of 42 μ m and a data quality that is the best on the market, enabling fine detail capture and measurement of sharper edges. The InSight L100 has an exceptionally small probing error of 6.5 μ m, which is a measure of the scanner's noise level, enabling delivery of smooth meshes and high levels of detail.



COPE WITH CHANGES IN SURFACE COLOR

The 4th generation of Enhanced Sensor Performance (ESP4) adapts the laser intensity for each point in the scan line to varying colors or materials faster than ever. This makes the scanner even more robust for digitizing multi-material assemblies or shiny surfaces without the need for cumbersome surface treatment.



NO COMPROMISES ON ACCURACY AND SPEED



EASY TO USE

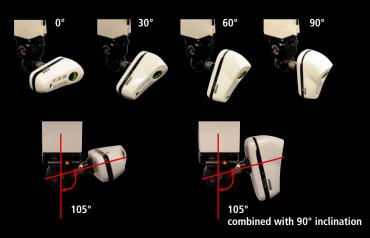
The new Field-of-View (FOV) projection provides a clear indication for the user whether the scanner is optimally positioned. This facilitates scanner programming and provides better feedback during actual scanning.



EXTEND THE MEASUREMENT REACH

The patent-pending integrated mount rotation allows the scanner to rotate around its autojoint axis in 30° increments up to 90°. This is particularly interesting to measure turbine blades or parts with vertically oriented features and edges.

The InSight L100 also allows the use of an extended 105 $^{\circ}$ PH10 A-angle allowing better access to measure underneath or behind parts.



SPECIFICATIONS

Probing error (MPE _n) ¹	6.5 µm (0.00026")
Ball bar length (MPE _E) ²	6 μm +L/350 mm (0.00024"+L/13.8")
Multi-stylus test (MPE _{AL}) ³	6 μm (0.00024")
ISO Probing form error ⁴	15 μm (0.00059")
ISO Probing size error all 5	20 μm (0.00079")
ISO Probing dispersion value ⁶	26 μm (0.00102")
ISO Cone angle 7	125°
Scanning speed	200,000 points/sec
Resolution	Max. 42 μm (0.0017")
Max. Field-of-View width	110 mm (4.3")
Field-of-View depth	60 mm (2.4")
Stand-off distance	105 mm (4.1")
Laser safety	Class 2
Enhanced Scanner Performance	ESP4
Daylight filter	Yes
Probe head compatibility	PH10M, PH10MQ, CW43, PHS

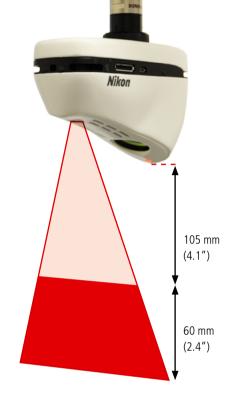


- 1 Nikon Metrology test comparable to EN/ISO 10360-2 MPE, using 1σ sphere fit.
- ² Nikon Metrology test comparable to EN/ISO 10360-2 MPE
- ³ Nikon Metrology test comparable to EN/ISO 10360-5 MPE

InSight L100

Accuracy specifications according ISO 10360-8:2013:

- ⁴ P_{Form.Sph. 1x25:Tr.ODS,MPE}: "Maximum probing form error" using 25 representative points in translatory scanning mode
- ⁵ P_{Size,Sph,All:Tr-ODS,MPE}: "Maximum probing size error using All" measured points in translatory scanning mode
- ⁶ P_{Form.Sph.D95%:Tr:ODS,MPL}: "Maximum probing dispersion value" using 95% of the measured points in translatory scanning mode
- ⁷ Cone angle : Region of sphere on which the measured points are selected







US 6611617; 6944564; 7009717; 7299145; US bot in 11/69443beg; //U99/11/; //299145; 7313264; //28061; 8117668; 8353059; RE43895; EP 0840880; 1160539; 1361414; 7154951; 2010685; 2096403 Other intl. / pending patents Complies with 21 CFR 1040.10 and 1040.11, Laser Notice No. 50 dated June 24, 2007



NIKON METROLOGY NV

Geldenaaksebaan 329 B-3001 Leuven, Belgium phone: +32 16 74 01 00 fax: +32 16 74 01 03 Sales.NM@nikon.com

Laser scanning beyond expectations

NIKON METROLOGY EUROPE NV tel. +32 16 74 01 01 Sales.Europe.NM@nikon.com

NIKON METROLOGY GMBH tel. +49 6023 91733-0 Sales.Germany.NM@nikon.com

NIKON METROLOGY SARL tel. +33 1 60 86 09 76 Sales.France.NM@nikon.com

NIKON METROLOGY, INC. tel. +1 810 2204360 Sales.US.NM@nikon.com

NIKON METROLOGY UK ITD. tel. +44 1332 811349

Shinagawa Intercity Tower C, 2-15-3, Konan, Minato-ku, Tokyo 108-6290 Japan Telefon: +81-3-6433-3701 Fax: +81-3-6433-3784 www.nikon.com/products/industrial-metrology/

NIKON INSTRUMENTS (SHANGHAI) CO. LTD.

Tel.: +86 21 5836 0050

Tel.: +86 10 5869 2255 (Beijing office) Tel.: +86 20 3882 0550 (Guangzhou office)

NIKON SINGAPORE PTE. LTD.

NIKON CORPORATION

Tel.: +65 6559 3618 nsg.industrial-sales@nikon.com

NIKON MALAYSIA SDN. BHD. Tel.: +60 3 7809 3609

NIKON INSTRUMENTS KOREA CO. LTD. Tel.: +82 2 2186 8400

FSC® C105085

