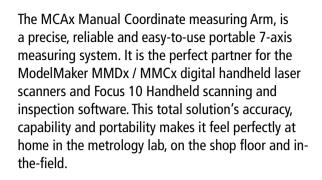


Accuracy, usability and portability



The MCAx arm can be equipped with a wide range of probing systems for laser scanning, touch-trigger measurements and continuous scanning. Its flexibility makes this measurement arm the perfect solution for the widest range of measurement tasks.

Measurement volume

Available in six lengths between 2.0 m and 4.5 m

Advanced construction

Aerospace-grade carbon fiber arm tubes are strong, lightweight, thermally stable and feature a lifetime warranty

Zero-G counterbalance

Reduces operator fatigue delivering effortless control in all positions

Lock .

Secures the arm easily and safely when not in use - Enables to fix the arm in any intermediate position

Integrated carry handle

Secure lifting point allows for easy carrying

Feature packs

Can provide additional capability such as Wireless (Wi-Fi) connectivity and Li-Ion battery power

Universal mounting system

Quickly and easily attaches to a variety of stands / tripods and bases including magnetic and vacuum mounts





Infinite rotation of all principle axes for unrestricted use

Absolute encoders

No referencing or warm-up time required

In-the-field verification

MCAx+ arms are supplied with a NIST-traceable length standard for accuracy and repeatability verification

...with flexible probing options



Probe options

MCAx supports a wide variety of tactile (straight and hook) and touch-trigger probes in many lengths and stylus configurations



Groundbreaking scanning performance

The digital handheld scanner

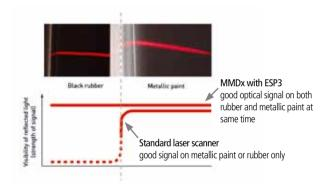
The unmatched accuracy, usability and performance of the digital ModelMaker scanner make it the perfect tool for all inspection or reverse engineering applications

The ModelMaker MMDx/MMCx scanners are a leap forward in 3D digitizing, as both models feature 3rd generation Enhanced Sensor Performance (ESP3) making them suitable for scanning almost any material

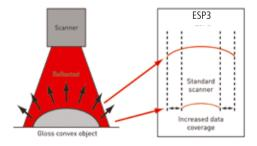
Scan any material

Through Enhanced Scanning Performance, the ModelMaker scanner adapts its laser power to suit the surface characteristics of the object.

During scanning, it automatically tracks changes in surface conditions — both color and reflectivity — and adapts laser power and sensor settings accordingly in real-time. As a result, ModelMaker is able to accurately and efficiently handle parts with any surface color and texture, without requiring re-scanning or spraying.



ModelMaker scanners also feature an intelligent anti-reflection filter to provide accurate measurements when scanning very shiny or polished materials. The functionality filters out all reflective laser light that is scattered in many directions.



Thanks to ESP3, ModelMaker is able to scan the steep sides of convex surfaces, often a challenge due to poor light reflection.



MMDx100 premium digital ModelMaker scanner

Best-in-class productivity

Featuring high frame rates and laser stripes up to 200mm, the digital MMDx/MMCx provides the ultimate in scanning productivity. The scanners' digital cameras benefit from a true (non-interpolated) resolution of over 1000 points per stripe, providing optimum resolution for scanning freeform surfaces and features efficiently.

Ease-of-use

Weighing around 400g and featuring a comfortable stand-off distance, ModelMaker scanners are optimized for ergonomic use. Set-up time and portability is optimized through the use of isolated thermal zones, temperature compensation and on-board processing — which means no external controller or extraneous cabling.

Localizer compatibility

Nikon Metrology ModelMaker laser scanners are compatible with all major brands of portable CMM equipment:

- Nikon Metrology articulated arms
- Nikon Metrology K-Series Optical CMM
- Faro Technologies articulated arms
- Hexagon Metrology (Romer/CimCore) articulated arms


The right tool for the right job

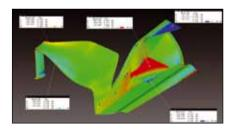
The ModelMaker is available in two performance variants and three stripe widths to match your specific productivity and resolution needs.

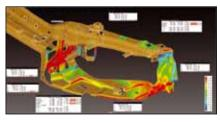
	Scan rate	Productivity	Accuracy
MMDx50	• • • •	• •	• • • •
MMDx100	• • • •	• • •	• • •
MMDx200	• • • •	• • • •	• •
MMCx80	• •	• •	• •
MMCx160	• •	• • •	•

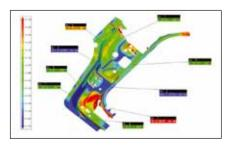
Intuitive scanning and inspection software











Total solution

ModelMaker MMDx/MMCx scanners and MCAx arms seamlessly interact with Focus software for scan and tactile probe data acquisition and inspection processing. It is a total solution that tightly integrates hardware and software to quarantee smooth and error-free operation.

Scanning and application software

Focus 10 supports intuitive inspection using an articulated arm or Optical CMM with tactile and/or scanning probes. The software is specifically designed to easily control data flows with minimum user interaction. For the first time, customers can complete handheld data acquisition and inspection jobs from within Focus without compromising performance.

The point cloud builds up in real-time as it is being acquired seamlessly followed by inspection of the specimen geometry against CAD or another scan.

The inspection toolbox of Focus 10 includes advanced analysis functionality such as detailed part-to-CAD comparison, feature extraction, gap & flush inspection and GD&T.

Alternatively, through the Nikon Metrology API, the MMDx/MMCx handheld scanners and MCAx arms can be used directly in many 3rd party inspection software applications, including PolyWorks®, Rapidform® and Geomagic®.

For reverse engineering applications users can select from a broad offering of 3rd party packages which tightly integrate all Nikon Metrology handheld scanners.

Focus 10 Handheld scanning features

- Real-time point cloud rendering
- Point cloud filtering and polygon meshing tools
- Fuse command for intelligently and automatically processing point cloud data into an accurate, high quality polygon mesh
- Tactile measurements complement laser scanning, both of which can be performed directly in Focus
- Remote software interaction using articulated arm and K-Scan probe
- Automatic sensor intensity adaptation to scan surfaces with varying color or high reflectivity
- Import/export of all standard point, mesh and CAD formats, such as IGES, STL, CATIA, UG, Pro/E, STEP, VDA, etc
- Scripting support for scanning automation

Applications

- Fast & accurate 3D scanning
- Part-to-CAD inspection: First article inspection against CAD model
- Inspection of geometric features
- Gap-and-flush inspection
- Reverse engineering: from concept studio clay to class A surfaces
- Input for rapid prototyping

MCAx configurations and accessories

	MCAx+	MCAx		
Scanner compatibility ¹	Handheld scanners: MMDx / MMCx / MMD / MMC			
	Dual-use CMM & handheld scanners: LCDx / LCD			
Feature pack	Scanning pack			
Probes	15mm diameter	15mm diameter steel, 50mm long		
	6mm diameter ruby, 100mm long			
	3mm diameter ruby, 100mm long			
TESA TKJ connectors	Standard			
Locking counterbalance	Standard			
Hard case	Standard			
Dust cover	Standard			
Probe calibration sphere	Standard			
NIST traceable length standard	Standard	Optional		
Rotating grips	Standard	Not available		
Base	Magnetic	Bolt-down		

LC60Dx or LC60D CMM scanner

LC60Dx or LC60D CMM scanner users can extend their measurement capability by also using the scanner on an MCAx arm. Refer to LC60Dx brochure for details.

Accessories

A modular approach to base and probe connectivity as well as measurement volume extensions and datuming provides a multitude of accessories to enhance usage in the most demanding situations



Lightweight portable or heavy-duty mobile tripods for floor-mounting



Magnetic, vacuum or bolt-down bases for table or tool mounting



Measurement volume extension and probe solutions

Solution benefits

- High accuracy and fast data throughput saves time and money
- Optimized for hard-to-scan surfaces
- Designed for use under all shop floor or field conditions
- Extreme temperature stability and zero warm-up time
- Quick and easy plug-and-play setup
- · Short learning curve
- On-board calibration storage

- Scanner compatible with all major brands of portable localizers and point cloud software
- No external controller
- Automatic probe recognition
- Enhanced ergonomics mean stress-free usage
- Seamless transition between scanning and touch-probing

The ModelMaker MMDx /MMDCx digital handheld scanners paired with MCAx portable articulated co-ordinate measuring arms allows you to reduce measurement times by rapidly diagnosing production issues in all areas of manufacture. This enables delivery of your products faster and with greater confidence by meeting the highest quality standards.

¹ Scanner not included with MCAx arms as standard

Specifications

ModelMaker MMDx/MMCx laser scanner

	MMDx50	MMDx100	MMDx200	MMCx80	MMCx160	
Stripe width (Y)	50 mm (2.0 in.)	100 mm (3.9 in.)	200 mm (7.9 in,)	80 mm (3.1 in.)	160 mm (6.3 in.)	
Stand-off (to near FOV)	95 mm (3.7 in.)	100 mm (3.9 in.)	110 mm (4.3 in.)	100 mm (3.9 in.)	110 mm (4.3 in.)	
Measuring range (Z)	50 mm (2.0 in.)	100 mm (3.9 in.)	150 mm (5.9 in.)	100 mm (3.9 in.)	150 mm (5.9 in.)	
Accuracy (1σ) ¹	7 μm (0.00028 in.)	10 μm (0.00039 in.)	16 µm (0.00063 in.)	23 μm (0.00091 in.)	35 μm (0.00138 in.)	
Data rate at full FOV	50	Hz	60 Hz	30		
Max. data rate (Hz)	150 Hz		30			
Points per stripe	1000			800		
Temperature compensation	Yes			No		
Laser power control	Fully automatic - per point (Enhanced sensor performance - ESP3)					
Sensor weight	Approx. 400 g (14.1 oz.)					
Laser power	Class 2					
Localiser compatibility	Nikon Metrology MCAx / MCA II 7-axis / MCA 7-axis (v2.2 & 2.5) Nikon Metrology K-Series K600 / K610 Romer/CimCore Infinite 1.0SC 7-axis / Infinite 2.0SC 7-axis Faro Platinum / Titanium / Fusion 7-axis					

¹ Typical values are 30% better than published accuracy.



Max output: 5 mW & 1 mW Emitted wavelength: 660 nm & 635 nm IEC 60825-1 Edition 2.0 2007-03 CLASS 2 laser product Read manual before use Complies with 21 CFR 1040.10 and 1040.11, Laser notice no. 50, dated June 24, 2007 Due to the diverging beam, viewing the laser output with optical instruments (for example, eye loupes, magnifiers and microscopes) within a distance of 100 mm may pose an eye hazard.

MCAx articulated arm

	Measuring range	Point repeatability ²	Volumetric accuracy ³	Weight
MCAx20+	2.0 m (6.6 ft.)	0.023 mm (0.0009 in.)	±0.033 mm (±0.0013 in.)	8.2 kg (18.1 lbs)
MCAx25+	2.5 m (8.2 ft.)	0.027 mm (0.0011 in.)	±0.038 mm (±0.0015 in.)	8.5 kg (18.7 lbs)
MCAx30+	3.0 m (9.8 ft.)	0.042 mm (0.0017 in.)	±0.058 mm (±0.0023 in.)	8.8 kg (19.4 lbs)
MCAx35+	3.5 m (11.5 ft.)	0.055 mm (0.0022 in.)	±0.081 mm (±0.0032 in.)	9.1 kg (20.1 lbs)
MCAx40+	4.0 m (13.1 ft.)	0.067 mm (0.0026 in.)	±0.098 mm (±0.0039 in.)	9.4 kg (20.7 lbs)
MCAx45+	4.5 m (14.8 ft.)	0.084 mm (0.0033 in.)	±0.119 mm (±0.0047 in.)	9.7 kg (21.4 lbs)
MCAx20	2.0 m (6.6 ft.)	0.044 mm (0.0017 in.)	±0.061 mm (±0.0024 in.)	7.9 kg (17.4 lbs)
MCAx25	2.5 m (8.2 ft.)	0.049 mm (0.0019 in.)	±0.069 mm (±0.0027 in.)	8.2 kg (18.1 lbs)
MCAx30	3.0 m (9.8 ft.)	0.079 mm (0.0031 in.)	±0.100 mm (±0.0039 in.)	8.5 kg (18.7 lbs)
MCAx35	3.5 m (11.5 ft.)	0.099 mm (0.0039 in.)	±0.125 mm (±0.0049 in.)	8.8 kg (19.4 lbs)
MCAx40	4.0 m (13.1 ft.)	0.115 mm (0.0045 in.)	±0.151 mm (±0.0059 in.)	9.1 kg (20.1 lbs)
MCAx45	4.5 m (14.8 ft.)	0.141 mm (0.0056 in.)	±0.179 mm (±0.0070 in.)	9.4 kg (20.7 lbs)

Working temperature: $0-50^{\circ}\text{C}$ (32 -122°F) Storage temperature: $-30-70^{\circ}\text{C}$ (-22 -158°F) Relative humidity: 10-90% non-condensing Operational elevation:

0 - 2000 m (0 - 6600 ft.)

CE Compliance: Yes

Universal worldwide voltage: 110 - 240 V AC (50 - 60 Hz)

Probing specifications are relevant to both the center and offset probe ports of the MCAx arm. The specifications are achieved under stable environmental conditions with the MCAx arm mounted on a base plate or magnetic base and using a 15 mm diameter, 50 mm long, steel ball probe connected to both probe ports.

¹ The **Point Repeatability Test** (or SPAT) is the reference test to determine measurement arm repeatability with ball probe. The cone is in front of the machine. Points are measured from multiple approach directions. The average point and the deviation of each point to the average center are calculated. The result is the maximum range divided by two. The published value is the pass-off specification for: ASME B89.4.22 SPAT and VDI/VDE 2617-9 Sphere form (MPE_{Pr}) & Sphere position (MPE_{Pr})

² The **Volumetric Accuracy Test** most accurately represents the reasonable expectations for machine performance in practical measuring applications since it involves measuring a certified length standard many times in several locations and orientations and compares the resultant measurements to the actual length. The Volumetric Length Accuracy Test is the most appropriate test for determining machine accuracy and repeatability. The result is the maximum deviation of the measuring distance less the theoretical length. The published value is the pass-off specification for ASME B89.4.22 Volumetric Performance and VDI/VDE 2617-9 Sphere size (MPE_{PS}) & Indication for size (MPE_F)

MMDx/MMCx & MCAx

Premium portable metrology



NIKON METROLOGY NV

Geldenaaksebaan 329 B-3001 Leuven, Belgium phone: +32 16 74 01 00 fax: +32 16 74 01 03 info@nikonmetrology.com

NIKON METROLOGY EUROPE NV tel. +32 16 74 01 01

sales_europe@nikonmetrology.com

NIKON METROLOGY GMBH tel. +49 6023 91733-0

sales_germany@nikonmetrology.com NIKON METROLOGY SARL tel. +33 1 60 86 09 76 sales_france@nikonmetrology.com

NIKON METROLOGY, INC.

tel. +1 810 2204360 sales_us@nikonmetrology.com us.nikonmetrology.com www.nikoninstruments.com

NIKON METROLOGY UK LTD.

tel. +44 1332 811349 sales_uk@nikonmetrology.com

NIKON CORPORATION

Shin-Yurakucho Bldg., 12-1, Yurakucho 1-chome Chiyoda-ku, Tokyo 100-8331 Japan phone: +81 3 3773 9026 fax: +81 3 3773 9062 www.nikon-instruments.jp/eng/

NIKON INSTRUMENTS (SHANGHAI) CO. LTD.

tel. +86 10 5869 2255 (Beijing office) tel. +86 20 3882 0550 (Guangzhou office)

NIKON SINGAPORE PTE. LTD.

tel. +60 3 7809 3609

tel. +65 6559 3618 NIKON MALAYSIA SDN. BHD. NIKON INSTRUMENTS KOREA CO. LTD.